



Filler not included

L: 70-5%" W: 33-1/4" H: 22-7%"

Water depth: 17-½" to top of tub Water depth: 15-1/8" to overflow

Overflow slot length: 3"

Center drain to back of rim: 15-1/2" Bottom of drain to floor: 3-1/2" Bathing well to floor: 4-3/4"

The following is recommended for

ATREC71-WH tubs:

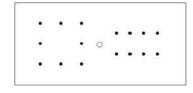
•Faucets: part #7901 or 7913

Gallon Capacity: 74
Shipping Weight: 197 lbs.
Empty Weight: 97 lbs.
Filled Weight: 715 lbs.



For easier installation we recommend use of 5598-ITD Easy Install Rough In Kit





(Air jet configuration if system is added, more info on page 2.)

Features:

- ► Acrylic construction for lighter weight
- ► Tub is completly opened from behind
- ► Tub fits flush against the wall
- ▶ Drain and overflow covers included (available in 7 finishes)
- ► Overflow slot with integrated drain
- ► Drain included
- ► Rim measurement: 1-1/2"
- ► No faucet holes
- ► Angle slope of tub: 29°
- ► Includes built-in adjusters
- ► Tub is thoroughly inspected before shipment
- ► IAPMO Certified
- ▶ Option to add insulation between tub walls available
- ▶ New: Alr jet system now available, more info on page 2

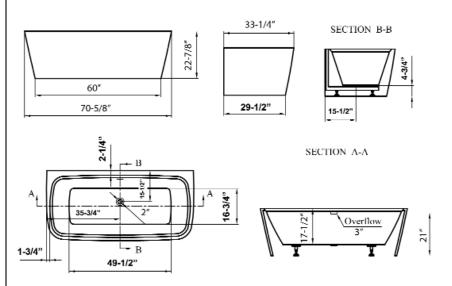
Finishes:

CP Polished ChromeBN Brushed NickelORB Oil Rubbed BronzePB Polished BrassPN Polished Nickel

WT White

MB Matte Black

Custom Colors Available (inside of tub is always white enamel): Painted bathtubs are considered "special order" and are not returnable \$160 Bisque or Black \$250 Designer Color







- A AIR JET Bottom air jets for maximum bubble action.
- B BLOWER The heart of the massage system.
- C MANIFOLD Double back flow security prevention device.
- D FLEXIBLE PVC HOSING IAPMO certified.
- MAIN AIR INTAKE HOSE High temperature and pressure resistant.

Air Kit is installed in tub before shipment

Features:

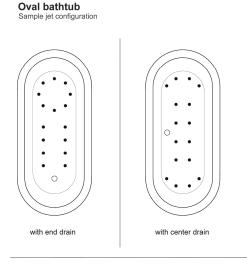
- ▶ 750 Watt blower motor operates system
- ► 300 Watt air heater warms air
- ► System powered by 120V
- ▶ 16 brass air jets placed in bottom of tub
- ► Each air jet has 24 holes
- ► Air jet caps available in white (AIR KIT 1) or black (AIR KIT 2)
- ► Includes 1¼" x 3' main air hose plus 1¼" x 9' extension hose
- ► Automatic system purge after each use
- ► Automatic safety timer turns off system after 20 minutes
- ► Includes water tight remote control
- ➤ Compatible with most acrylic, copper and resin tubs with no feet
- ▶ Not available with cast iron tubs or tubs with feet

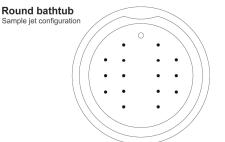
INSIDE TUB VIEW - WILL VARY BY TUB DESIGN

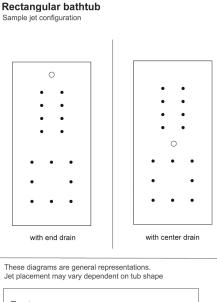




Remote









Elbows for air jets Tees for air jets